Employment and Internship Statistics

#### THE CARLSON ADVANTAGE:

Leading organizations count on the Carlson School of Management to shape skilled, knowledgeable, and enthusiastic young professionals who are adaptable, resilient, and well prepared to face the business challenges of tomorrow. When you recruit from the Carlson School, you'll meet exceptional candidates who tackled a rigorous curriculum designed to foster leadership and innovation.

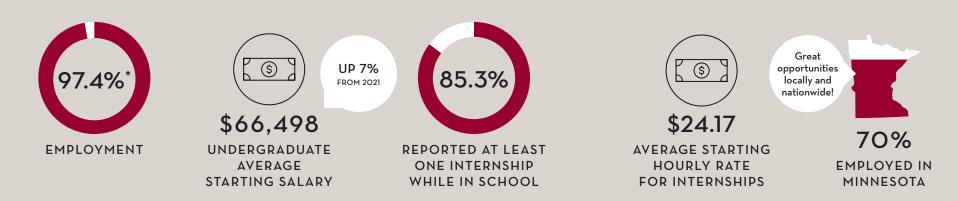
### THE CARLSON SCHOOL OFFERS EVERY STUDENT:

- Access to an innovative curriculum focused on business fundamentals from year one
- Exposure to the global business landscape through a required international experience
- A variety of options to study the wide world of business with 10 academic major and 13 minor programs to choose from
- Opportunities to partner with leading organizations through internships, jobs, and mentorships with an array of *Fortune* 500 companies

CARLSON SCHOOL

University of Minnesota

 Enrichment activities beyond the classroom through 2O+ student organizations, case competitions, leadership camps, and experiential learning opportunities



\*Full-time opportunity, graduate school, volunteering, or joining the military within 90 days of graduation.







### ORGANIZATIONS THAT HIRE CARLSON SCHOOL Students and Interns



#### 3M

Abbott Laboratories Accenture Affiance Financial Agribank Aldi Alliantgroup Allianz Life Alter Domus Amazon Ameriprise Financial Andersen Corporation Archon Corporation Arrive Logistics Auctus Agency Avanade Bain & Company Baker Tilly Bank of America Bare Home BDO Beacon Wealth Management Bell Flight Berlin Patten Ebling Best Buy Black Dog Homes Blue Ops **BMO** Capital Markets Booyah Advertising Boston Consulting Group **Boston Scientific** Bovum & Barenscheer Breakthru Beverage Bridge Investment Group Bridgewater Bank Broadhead & Co. Inc. Buck Landscaping C.H. Robinson CACI International Camp Unistar Foundation Capgemini Capital Credit Union Capital One Cargill Carmichael Lynch **CBX** Corporation CDW

Central Garden & Pet Company Chartwell Financial Advisory CHS Cigna Corporation CliftonLarsonAllen **Collaborative Solutions** Collective Measures Columbia Threadneedle Concord Coyote Logistics Craig-Hallum Capital Group Crew Crowdstrike Cummins Cyberco Dayton Freight Lines Delaget Dell Technologies Deloitte Dessert Holdings Destined Solutions DLLabs Dispatch Ecapital Advisors Ecolab Eide Bailly Elire Elise Artistry Emerson **Epic Systems Corporation** Equity Methods Ernst & Young Ewald Consulting Face Foundrie Factory Motor Parts Federal Deposit Insurance Corporation Federal Reserve Bank of Kansas City Federal Reserve Bank of Minneapolis Fiesta **Fishbowl Solutions** Foundant Technologies FPT Smart Cloud FW Cook Gaea Global Technologies

GE Healthcare General Mills Giant Voices Global Overview Goldman Sachs Grace Church Gradient Financial Group Grant Thornton Guidewire Software Gulfshore Playhouse H.B. Fuller The Hackett Group Harris Williams High Alpha Innovation Hilti Honeywell Hormel Foods Houlihan Lokey IBM IDeaS Revenue Solutions Infor Innovize Intact Insurance Specialty Solutions Intouch Group Intuit J.P. Morgan Chase & Co. Johnson & Johnson Josie Lewis Art Jostens JT Mega Kare TV Kev Bank Kohl's KPMG The Lacek Group Land O'Lakes LaPorte Lassen Digital Media Lazard Legacy Private Wealth Group Leidos Holdings Lenovo Lincoln Financial LinkedIn Logan Park Wealth Management Lurie

M Media Macquarie Group Mahoney Manage Infinity Marco Technologies Marvin Windows & Doors McAdam Financial McKinsey & Company MEDA Medica Medtronic Mercer Merck Mgmt3d Microsoft Minneapolis Regional Chamber of Commerce Minnesota Historical Society Minnesota Lynx Minnesota United FC Minnesota Wild Mintel Group MOBE Model N Mondelez International Motorola Solutions Nailbiter ΝΔSΔ Nestle Netsuite NielsenIQ Northborne Partners Northland Securities Northrop Grumman Northwestern Mutual Novel Energy Solutions Nvent Oldcastle APG Oliver Wyman Olsen Thielen Optum Ovative Group Paragon Marketing Group Parametric Portfolio Associates PartnerCentric Partners In Excellence Pentair

Perforce Software Persephone Digital Piper Jaffray Companies Piper Sandler Polaris Post Consumer Brands Pricewaterhousecoopers Proctor & Gamble Project for Pride in Living Protiviti Punch & Associates Investment Management Qnary Quad Raytheon Intelligence and Space RBC Wealth Management **RDO** Equipment Real Insight Real Staffing Renewable Energy Partners Revenue Rocket Consulting Group Riverbridge Robert Half Rockwell Automation Roto-Rooter RSM Rvan Companies Salo Schechter Dokken Kanter The Scoular Company Second Harvest Heartland Securian Financial Seleskie Financial Sezzle Shenehon Company Sherwin Williams Signature Consultants Slalom Consulting Sleep Number Sogeti Some Great People SPS Commerce The Stable Steam Logistics Stillwater Asset Management Stoberi

Sun Country Airlines Target TechGen Thomson Reuters ThreeBridge Solutions Thrivent Toppan Merrill The Toro Company Total Office Products & Services Travelers Tribeca Eve Health TripleTree True Consulting Turnberry Solutions Twin Ignition U.S. Bank Uline United States Department of Agriculture UnitedHealth Group University of Minnesota UPS Value Consulting Group Verizon Vocom International Telecommunications Inc. Vouch Insurance VStar Entertainment Group Walmart Walt Disney Company Wells Fargo West Monroe Partners Whirlpool Corporation William Blair & Company Willis Towers Watson iltaiW WIT Legal Wold Financial Woodchuck USA Xcel Energy Xerxes Corporation Ziegler CAT Zurich

# **UNDERGRADUATE - CLASS OF 2022 Employment Statistics**



TRANSPORTATION/LOGISTICS

MEDIA/ENTERTAINMENT

**REAL ESTATE/CONSTRUCTION** 

AEROSPACE

NONPROFIT

LEGAL

ENERGY GOVERNMENT

EDUCATION DEFENSE

CLAS	S O	F 2C	22

		Base salary range by function <sub>Mean</sub>		
Base Salary Range	Accounting	\$49,920	\$61,940	\$83,000
Mean <b>\$66.498</b>	Analytics	\$60,000	\$71,604	\$84,000
\$24,000 \$130,000	Consulting	\$42,000	\$75,365	\$127,000
Median	Finance	\$48,000	\$68,579	\$100,000
\$65,000	Investment Banking	\$68,000	\$96,500	\$130,000
Signing Bonus Range Mean	General Management	\$37,404	\$58,634	\$85,000
	Human Resources	\$40,768	\$50,743	\$70,000
\$6,130	Information Technology	\$63,000	\$78,966	\$130,000
\$500 \$60,000	Logistics	\$40,000	\$63,920	\$106,000
Median <b>\$5,000</b>	Marketing/Sales	\$31,200	\$57,283	\$80,000
	Operations/Production	\$43,680	\$63,O32	\$120,000
	Other	\$24,000	\$58,805	\$90,000

EMPLOYMENT BY FUNCTION		EMPLOYMENT BY INDUSTRY		
19%	FINANCE	19%	ACCOUNTING	
15%	MARKETING/SALES	11%	FINANCIAL SERVICES	
15%	ACCOUNTING	10%	CONSULTING SERVICES	
15%	CONSULTING	8%	MANUFACTURING	
7%	OPERATIONS/PRODUCTION	8%	RETAIL	
6%	LOGISTICS	6%	MARKETING/ADVERTISING/PR	
6%	INFORMATION TECHNOLOGY	5%	OTHER	
4%	OTHER	5%	TECHNOLOGY/SCIENCE	
4%	ANALYTICS	4%	HEALTHCARE	
3%	INVESTMENT BANKING	4%	INVESTMENT BANKING	
2%	GENERAL MANAGEMENT	3%	CONSUMER PACKAGED GOODS	
2%	HUMAN RESOURCES	3%	PHARMA/BIOTECH	
1%	ADVERTISING/PUBLIC RELATIONS	2%	INSURANCE	
1%	ENTREPRENEUR/FOUNDER	2%	SPORTS/LEISURE	

2%

2%

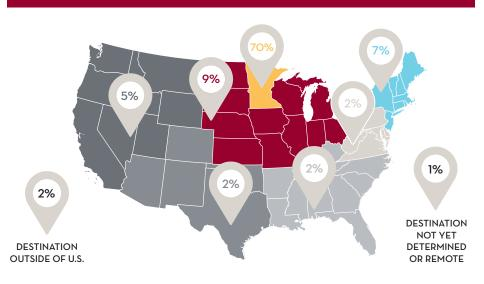
1%

1%

1%

3%\*

### **EMPLOYMENT BY REGION**





of 2022 graduates received a job offer, started their own business, joined the military, or were accepted into graduate school within 90 days of graduation.

\*Industries with less than 1% each

# UNDERGRADUATE - CLASS OF 2022 Internship Statistics



® University of Minnesota

### 2021-2022 INTERNSHIPS

		Base salary range by function <sub>Mean</sub>		
	Accounting	\$15.00	\$24.98	\$34.13
	Analytics	\$14.00	\$22.09	\$38.50
Base Salary Range	Consulting	\$22.00	\$32.00	\$50.00
Mean	Finance	\$13.00	\$24.41	\$56.00
\$24.17	Human Resources	\$12.50	\$20.18	\$39.00
\$12.50 \$56.00	Information Technology (MIS)	\$18.00	\$28.5O	\$53.00
Median <b>\$22.00</b>	Investment Banking	\$13.00	\$34.96	\$52.88
<b>41100</b>	Logistics	\$16.00	\$21.54	\$28.00
	Marketing/Sales	\$13.00	\$20.27	\$30.00
	Operations/Production	\$15.00	\$20.64	\$26.00
	Other	\$14.00	\$21.41	\$42.00

#### INTERNSHIP BY **INTERNSHIP BY** FUNCTION INDUSTRY 20% MARKETING/SALES 17% ACCOUNTING 20% FINANCE 17% FINANCIAL SERVICES 10% 17% ACCOUNTING HEALTHCARE 7% CONSULTING 7% **OPERATIONS/PRODUCTION** 6% ANALYTICS 4% **INFORMATION TECHNOLOGY (MIS)** 4% HUMAN RESOURCES 4% LOGISTICS 3% INVESTMENT BANKING 3% OTHER 3% UNKNOWN

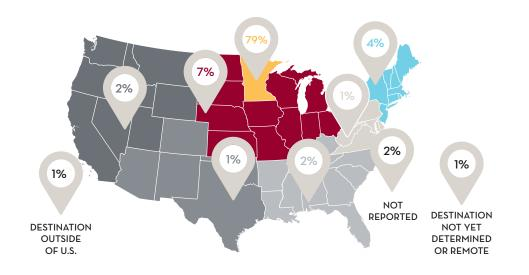
2%\* GENERAL MANAGEMENT ADVERTISING/PUBLIC RELATIONS ACTUARY

\*Functions with less than 1% each.

10 /8	HEALTHCARE
8%	CONSULTING SERVICES
6%	MANUFACTURING
6%	TECHNOLOGY/SCIENCE
5%	INVESTMENT BANKING
5%	OTHER
4%	MARKETING/ADVERTISING/PR
4%	RETAIL
3%	CONSUMER PACKAGED GOODS
2%	INSURANCE
2%	TRANSPORTATION/LOGISTICS
2%	ENERGY
2%	SPORTS/LEISURE
1%	MEDIA/ENTERTAINMENT
1%	UNKNOWN
1%	LEGAL
1%	NONPROFIT
1%	REAL ESTATE/CONSTRUCTION
1%	EDUCATION
1%*	AEROSPACE GOVERNMENT HOSPITALITY PHARMA/BIOTECH

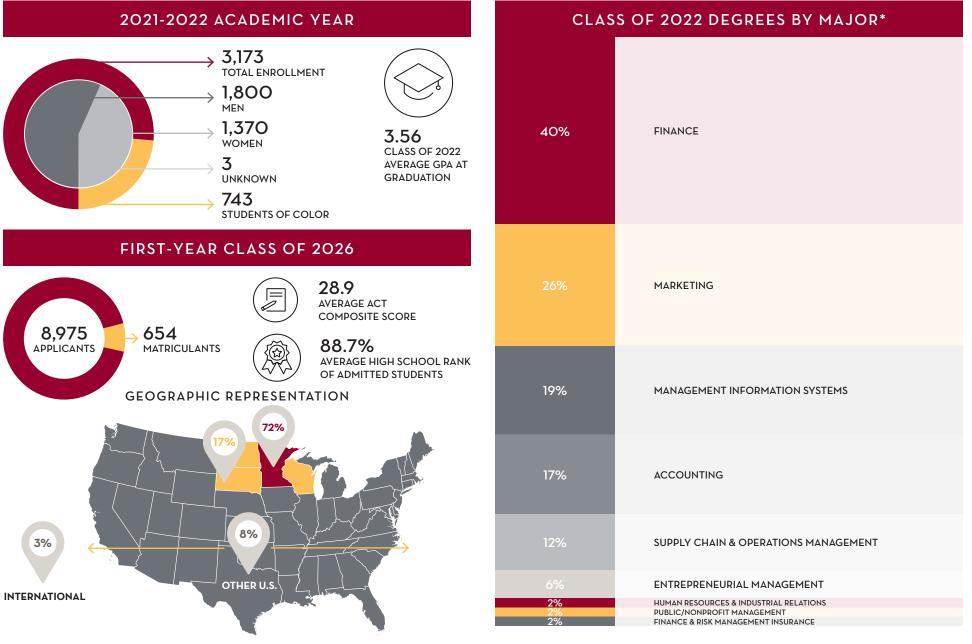
\*Industry with less than 1% each.

#### **INTERNSHIP BY REGION**



### undergraduate Class Profiles





\*Exceeds 100% due to students pursuing multiple majors.